
## Glassblowing

A Reading A-Z Level F Leveled Book
Word Count: 141





Visit www.readinga-z.com for thousands of books and materials.




www.readinga-z.com

## Photo Credits:

All photos: Tim Fuller/© Learning A-Z

## Glassblowing



Written by Mara Rockliff

www.readinga-z.com

Glassblowing Level F Leveled Book © Learning A–Z Written by Mara Rockliff

All rights reserved.

www.readinga-z.com

## Correlation


LEVEL F	
Fountas & Pinnell	F
Reading Recovery	9–10
DRA	10



I am a glassblower. Watch me make a beautiful glass bowl.



The oven that holds the glass is very, very hot. The hot glass is runny, like honey.



I dip my long pipe into the hot glass.

I roll the pipe on the table to smooth and cool the glass.



I blow into the pipe.
I blow a bubble in the gooey glass.
I try not to blow too hard.




I add other colors to make the bowl even more beautiful.



I dip my pipe into the oven again. The oven makes the colors flow.




My tools help me to shape the glass.



I spin the glass as fast as I can.
The bowl gets wider and wider.



I break off the pipe.
I heat the glass again to make it smooth.



The glass cools slowly.

My beautiful bowl is done.